





Rectangular Shape with 1" Insulation (22-27 dBA). Model NTRS1-R

Nett Technologies' Residential Grade Silencers are designed to achieve maximum performance with the least amount of backpressure.

These reactive/absorptive silencers are used for reciprocating or positive displacement engines where noise level regulations are medium-low.

FEATURES & BENEFITS

- Over 25 years of excellence in manufacturing noise and emission control solutions
- Compact modular designs providing ease of installations, less weight and less foot-print
- Responsive lead time for both standard and custom designs to meet your needs
- Customized engineered system solutions to meet challenging integration and engine requirements

OPTIONS

- Versatile connections including ANSI pattern flanges, NPT, slip-on, engine flange, schedule 40 and others
- Aluminized Steel, Stainless Steel 304 or 316 construction
- · Two inlet configuration is available upon request

ACCESSORIES

- Hardware Kits
- · Flexible connectors and expansion joints
- Elbows
- Thimbles
- Raincaps
- Thermal insulation: integrated or with thermal insulation blankets

RESIDENTIAL (b) 80 (b) 90 (c) 90 (c)

TYPICAL ATTENUATION CURVE

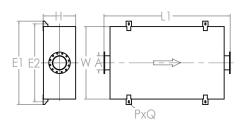
Please see our accessories catalog for a complete listing.

250 500 1000 2000 4000 8000

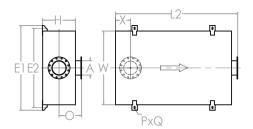
Frequency in HZ

Contact Nett Technologies with your projects design requirements and specifications for optimized noise control solutions.

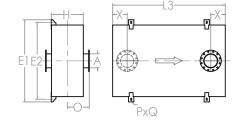
TYPICAL CONFIGURATIONS



END IN END OUT (EI-EO)



BOTTOM IN END OUT (BI-EO)



BOTTOM IN TOP OUT (BI-TO)

PRODUCT DIMENSIONS (in)

Model*	Α	W	Н	L1	L2	L3	0	X**	Х	E1	E2	Р	Q
	Outlet	Width	Height	EI-EO	BI-EO	ві-то		Min	Max			Slot Dia	Slot L
NTRS-T1-R4	4	26	8	30	26	22	4	4.5	10	33	29	0.75	1.75
NTRS-T1-R5	5	28	10	34	30	26	4	5	12	35	31	0.75	1.75
NTRS-T1-R6	6	34	10	36	32	28	4	5.5	13	41	37	0.75	1.75
NTRS-T1-R8	8	42	12	48	44	40	4	6.5	19	49	45	0.75	1.75
NTRS-T1-R10	10	48	14	56	52	48	4	7.5	23	56	52	1	2
NTRS-T1-R12	12	56	16	68	64	60	4	8.5	29	64	60	1	2
NTRS-T1-R14	14	62	20	74	70	66	4	9.5	32	70	66	1	2
NTRS-T1-R16	16	70	22	80	76	72	4	10.5	35	78	74	1	2
NTRS-T1-R18	18	74	24	84	80	76	4	11.5	37	82	78	1	2
NTRS-T1-R20	20	88	26	92	88	84	4	12.5	41	98	92.75	1.25	2.25
NTRS-T1-R22	22	90	28	94	90	86	4	13.5	42	100	94.75	1.25	2.25
NTRS-T1-R24	24	92	30	96	92	88	4	14.5	43	102	96.75	1.25	2.25

^{*} This 1" internally insulated model provides a great reduction in the outer surface temperature. Other models and custom designs are available upon request. Dimensions subject to change without notice. All silencers are equipped with drain ports on inlet side. The silencer is all welded construction and coated with high heat black paint for maximum durability.

 $^{16-0072,REV.1}$

^{**} Standard inlet/outlet position.