





Hospital Plus Grade Silencers

Disc Shape with 2" Insulation (42-52 dBA). Model NTHP2-D

Nett Technologies' Hospital Plus Grade Silencers are designed to achieve maximum performance with the least amount of backpressure.

These reactive/absorptive silencers are used for reciprocating or positive displacement engines where noise level regulations are critically-high.

FEATURES & BENEFITS

- Over 25 years of excellence in manufacturing noise and emission control solutions
- Compact modular designs providing ease of installations, less weight and less foot-print
- · Responsive lead time for both standard and custom designs to meet your needs
- · Customized engineered system solutions to meet challenging integration and engine requirements

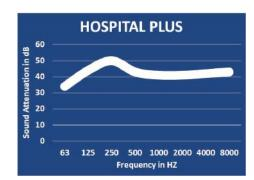
OPTIONS

- Versatile connections including ANSI pattern flanges, NPT, slip-on, engine flange, schedule 40 and others
- Aluminized Steel. Stainless Steel 304 or 316 construction
- · Two inlet configuration is available upon request

ACCESSORIES

- · Hardware Kits
- · Flexible connectors and expansion joints
- Elbows
- Thimbles
- Raincaps
- · Thermal insulation: integrated or with thermal insulation blankets

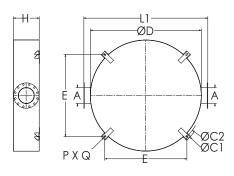
TYPICAL ATTENUATION CURVE



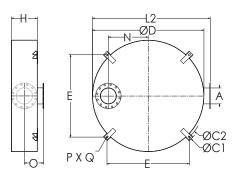
Please see our accessories catalog for a complete listing.

Contact Nett Technologies with your projects design requirements and specifications for optimized noise control solutions.

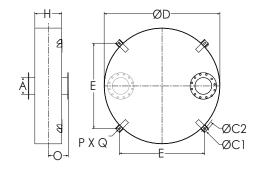
TYPICAL CONFIGURATIONS



END IN END OUT (EI-EO)



BOTTOM IN END OUT (BI-EO)



BOTTOM IN TOP OUT (BI-TO)

PRODUCT DIMENSIONS (in)

Model*	Α	D	Н	L1	L2	0	N	E	C1	C2	Р	Q
	Outlet	Dia	Height	EI-EO	BI-EO		Max				Slot Dia	Slot L
NTHP2-D4	4	32	16	40	36	12	10.5	24.30	39	34.25	0.625	1.375
NTHP2-D5	5	34	18	42	38	13	11	25.70	41	36.25	0.625	1.375
NTHP2-D6	6	38	18	46	42	13	12.5	28.50	47	40.25	0.625	1.375
NTHP2-D8	8	42	22	50	46	15	13.25	31.90	50	45	0.75	1.75
NTHP2-D10	10	48	24	56	52	16	15	36.10	56	51	0.75	1.75
NTHP2-D12	12	50	28	58	54	18	14.5	37.50	58	53	0.75	1.75
NTHP2-D14	14	58	30	66	62	19	17.5	43.20	66	61	0.75	1.75
NTHP2-D16	16	64	32	72	68	20	19.25	48.10	75	68	1	2
NTHP2-D18	18	70	36	78	74	22	21.5	52.40	79	74	1	2
NTHP2-D20	20	74	46	82	78	27	22.25	55.20	83	78	1	2

^{*} This 2" internally insulated model provides a great reduction in the outer surface temperature. Other models and custom designs are available upon request. Dimensions subject to change without notice. All silencers are equipped with drain ports on inlet side. The silencer is all welded construction and coated with high heat black paint for maximum durability.

22

^{**} Standard inlet/outlet position.